

mummy mishaps clumsily raising my boys and baking cakes

The Easter Essentials Pack

Easter is approaching! And what better way to enjoy the holidays than with our fun, activity-filled pack

This printable pack is fun for all the family, containing a range of activities to try during Easter, including:


- Colour Fun Easter Eggs
- Create Your Own Eggs
- Find the Egg Maze
- Delicious Chocolate Nest Recipe
- How to Make a Hatching Chick
- Egg-citing Easter Hunt Printables

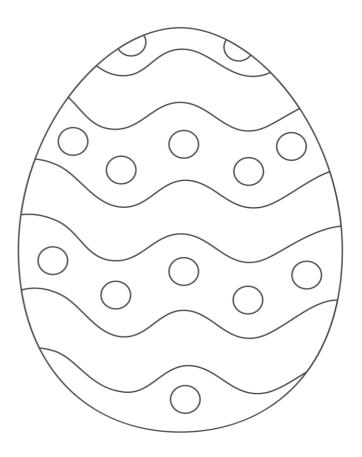




Colour Fun

Have fun colouring-in with your little bunnies and chicks by printing and decorating these egg designs together.

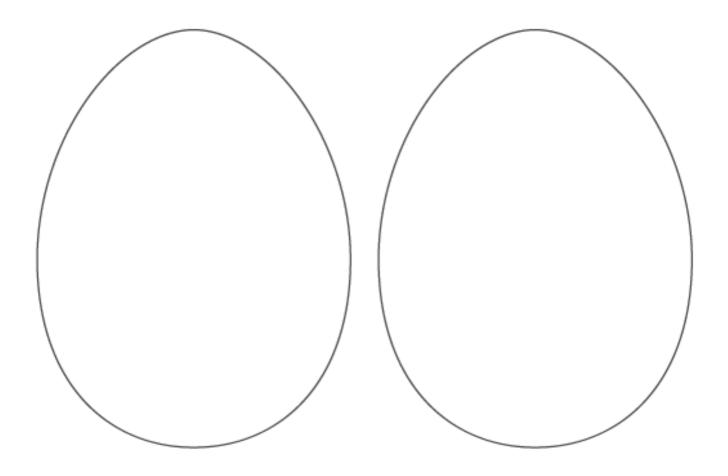






Create your own

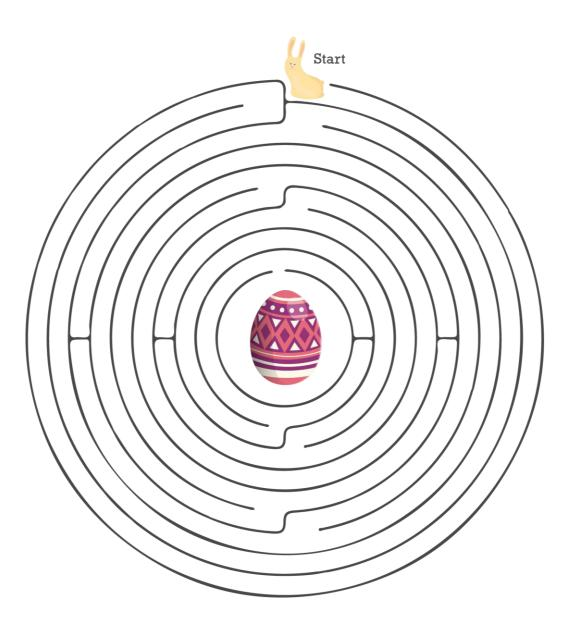
Design your very own eggs and print them out. Try adding a flush of glitter, stickers or even paint to really brighten them up. Hang them up around your house to really get into the Easter spirit.





Find the egg maze

Find a route through the maze to help the Easter bunny find the egg in this cryptic puzzle.



Cooking time

How to make chocolate Easter Nests

This simple-to-make recipe is ideal for any Easter party. Ingredients:

- ✓ 225g /8oz plain chocolate, broken into small pieces
- ✓ 2 tbsp golden syrup
- ✓ 50g / 2oz butter
- ✓ 75g / 3oz cornflakes
- ✓ 12 x mini chocolate eggs for decoration

1. Line a 12-hole muffin tin with paper cases and put to one side while you prepare the mixture.

2. Over a pan of simmering water, melt the plain chocolate, butter and golden syrup into a heat-proof bowl. Stir as you go.

3. Once melted together, carefully remove the bowl from the heat and stir in the cornflakes until they are all covered in chocolate.

4. Split the mixture between the cases and add one chocolate egg to the top of each nest. Put in the fridge for an hour or more, to set.





How to make a hatching chick

Get creative with our hatching chick templates and these simple instructions:


Here's what you'll do:

- ✓ Print out the templates on the next page.
- ✓ Colour in with bright colours and patterns.
- ✓ Cut around the edges with care.
- Fasten your egg together with a paper fastener.
- Stick your chick to the back of the lower half of the egg
- Decorate your home and garden with hatching chicks!





Chicks template








Bunny feet

Use these bunny feet templates as part of your Easter Egg Hunt or as decoration around the home. Scatter them around to guide your little ones to the next clue and Easter egg treasures.



Easter Egg Hunt Clues

One of the best things about Easter is the Easter Egg Hunt! Print out the clues below and use them to create your very own hunt around the home.

Clue Clue Let the bunny footprints be your guide, This is the place birds like to perch, Up in the sky, have a search. As we take you to where eggs might hide. This one is hiding where the plants grow, Look up high and you will see, Have a good dig, this one is not on show. Something hanging from that tree. Clue Clue One to go, we are nearly there! Congratulations, you found your last clue! Easter goodies are now waiting for you. Time to go back inside, the end is near. Go to the sofa and look all around, Surrounded by food, this place is never hot, See all the eggs that couldn't be found! Find the final clue in this chilly spot. 0

Clues continued

Clue

It's time to find the eggs left by the Easter bunny, Grab your basket, hurry hurry, hurry! To begin your search here is your first clue: Go to the kitchen and check your shoe!

Clue

The next clue is hiding where you sleep at night, The place where you come and turn off the light. Getting a move on, off you go, Please don't run, take it slow.



Clue

You're doing a great job, but we are not done yet, This clue is hidden well, but please don't fret. Check the place you store your favourite book, This one is tricky so take a good look.

Clue

Now it's time to go back down the stairs, Off to the dinner table, check the chairs. This clue doesn't want to be found, So tip-toe, don't make a sound!



SHAR

Happy easter from

Sala Martin